

## BATHROOM SOLID WOOD 2016





# QUALITY & VERSATILITY REDEFINING THE BATHROOM

Once again we are delighted to present our new designs ....

Established 14 years ago our company has become one of the most respected names in solid wood furniture dedicated to the bathroom.

Our philosophy has not changed: using only natural materials including solid oak, teak, stone and high quality cabinet fittings. In addition we employ the latest skills to create, manufacture and control our production processes.

It is a testament to our discerning customers who demand these high standards that Line Art creations can be seen across the world. As part of the 2016 collection lacquered furniture is introduced for the first time complementing our existing acclaimed designs.



# DESIGN

For over 10 years Line Art has redesigned the bathroom by introducing each year new collections of exclusive solid wood furniture. Basins and countertops in natural stone and ceramic highlight the elegance of the pure lines making the collections a pleasure to live with.

# LONGEVITY

As bathroom furniture made from inferior wood is unsuited to moisture Line Art is extremely careful in the choice of raw material using solid oak and teak for its aesthetic and long lasting qualities. Only 'Blum' high quality hinges and drawer mechanisms are selected together with 'Camar' wall brackets.

# SENSUALITY

Sourced from sustainable managed forests, teak and oak are living materials with a sensual feel. The attractive colour and markings of the wood and stone further enhance this natural product. Carefully thought out Line Art furniture is designed to add to the experience of everyday living.

# KNOW HOW

Line Art combines traditional techniques and technological innovation to ensure high quality standards in manufacturing. Allowing for the natural movement in the wood due to changes in humidity the furniture is assembled using mortice and tenon joints whilst the shelves and the rear of the units are made from a wood veneer.







# our Environmental Policy

### The forest, our raw material

Wood is a natural resource of our planet and our raw material. We all depend on its renewal which is why Line Art is committed to a responsible development approach that starts with the choice of origin of the wood used and continues throughout the various production processes.

### Controlled resources

The teak and oak that we use is subject to strict worldwide management controls. Line Art uses teak managed by the Indonesian government, established over 150 years ago and FSC certified. This certification, issued by an independent international body, authorises Line Art to buy, stock and sell from these controlled sources. In addition Line Art also manufactures furniture from recycled teak from buildings that have been demolished...



Responsible economic approach



Line ART works continuously on recycling waste during the production processes. For example sawdust is collected to operate the kilns which are used for drying the wood.

### FSC

FSC is an international organization that guarantees responsible forest management worldwide. This organization certifies that products benefitting from the FSC label originate from managed forests and that Line Art is authorised to buy, stock and sell products from these sources. Functionality, form and clean lines are the hallmark of Line Art designs.

For over 10 years the company has created timeless designs from solid wood. Origin for example was created by the Mareel brothers whilst La Cabine was conceived by a newly formed design company called La Function.

# PASSIO-NATE DESIGN



Oak is one of the most sought after of woods grown in our temperate European climate being both durable and resistant to damage. It is an ideal wood for high quality cabinet making having first been steamed at a high temperature to ensure stability.

Colour variations and wood graining should not be considered as imperfections as they are part of the charm and natural character of this material.

### FINISHES

Line Art offer a choice of 8 finishes included in the price of the furniture. This treatment not only allows the furniture to be customised but also protects it from water splashing and temperature changes.





WOOD CARE SEE P 108 - THE COLOURS ARE ONLY A GUIDE, PLEASE SEE OAK SAMPLE FINISHES

р 10 - 11	LE VALET
p 12 - 13	LA CABINE
p 14 - 17	EASY
p 18 - 21	STRUCTURE
p 22 - 23	AIR
p 24 - 27	STREAMLINE
p 28 - 29	BELT
p 30 - 31	SOFT
p 32 - 33	FORM
p 34 - 35	BASIC
p 36 - 41	FREE
p 42 - 45	ORIGIN
p 46 - 49	EDITION
p 50 - 51	NATURE
р 52 - 53	Benches & Storage
p 54 - 55	Washroom basin units
p 56 - 59	Mirrors & accessories

OAK

# LE VALET



ON ONE SIDE A MIRROR WITH INTEGRATED SOLID WOOD SHELF, A PLACE TO LEAVE YOUR VALUABLES OR THE CONTENTS OF YOUR POCKETS.

ON THE REVERSE SIDE ARE ROBE HOOKS FOR HANGING CLOTHES, LAUNDRY OR ACCESSORIES.

MADE ENTIRELY FROM SOLID OAK THE MIRROR AND ROBE HOOKS ARE SUSPENDED BY LEATHER STRAPS COMPLEMENTING VIRTUALLY ANY INTERIOR DESIGN.







SOLID OAK VALET CONSISTING OF A MIRROR, SHELF AND ROBE HOOKS

Dimensions (open) 33 1/4" x 33 1/4" x 78 3/4" (without feet) 80 1/2" (with feet) Ref 53200



LE VALET

ΙI

# LA CABINE


'LA CABINE' TRANSFORMS THE TRADITIONAL CONCEPT OF A BATHROOM. THIS SOLID WOOD FURNITURE IS AN IDEAL SELF CONTAINED SOLUTION EITHER FOR BATHROOMS OR BEDROOMS WHERE SPACE IS AT A PREMIUM.

i size

CHOICE OF 8 OILED FINISHES

**OPTION OF 2 DOOR DESIGNS** 

WALL HANGING OR FREESTANDING



#### 2 DOOR MODEL 1

Wall option (without mirror on the rear) in solid oak, Including 2 doors for accessories, basin unit with 3 drawers and 1 white ceramic basin (without taps) W 31 ½" x D 25 3/16" x H 82 11/16" Ref 58100

#### 2 DOOR MODEL 1


Freestanding option (with mirror on the rear) in solid oak, Including 2 doors for accessories, basin unit with 3 drawers and 1 white ceramic basin (without taps) W 31  $\frac{1}{2}$ " x D 25 3/16" x H 82 11/16" Ref 58101

#### 2 DOOR MODEL 2

Wall option (without mirror on the rear) in solid oak, Including 2 doors for accessories, basin unit with 3 drawers and 1 white ceramic basin (without taps) W 31 ½" x D 25 3/16" x H 82 11/16" Ref 58100-1

#### 2 DOOR MODEL 2

Freestanding option (with mirror on the rear) in solid oak, Including 2 doors for accessories, basin unit with 3 drawers and 1 white ceramic basin (without taps) W 31 ½" x D 25 3/16" x H 82 11/16" Ref 58101-1



MODEL 1

10

\* For La cabine, please use the tap minitek ref L21  $\,$ 



EASY

3 SIZES Option of 8 finishes Option of 2 drawers with shelf or 3 drawers Option of ceramic basin or countertop in wood or stone





OAK

EASY

15



2 DRAWER UNIT WITH SINGLE CERAMIC BASIN W31 1/2" x D18 5/16" x H34 13/16" Ref 52200 W39 3/8" x D18 5/16" x H34 13/16" Ref 52201



**3 DRAWER UNIT** WITH SINGLE CERAMIC BASIN W31 1/2" x D18 5/16" x H34 13/16" Ref 52205 W39 3/8" x D18 5/16" x H34 13/16" Ref 52206



2 DRAWER UNIT WITH DOUBLE CERAMIC BASIN W47 1/4" x D18 5/16" x H34 Ref 52202



**3 DRAWER UNIT** WITH DOUBLE CERAMIC BASIN W47 1/4" x D18 5/16" x H34 13/16" Ref 52207





2 DRAWER UNIT WITHOUT CERAMIC BASIN OAK OR STONE COUNTERTOP REQUIRED W31 1/2" x D17 3/4" x H34 1/4" Ref 52200-1 W39 3/8" x D17 3/4" x H34 1/4" Ref 52201-1

2 DRAWER UNIT WITHOUT CERAMIC BASIN W47 1/4" x D17 3/4" x H34 1/4" Ref 52202-1

#### COUNTERTOP OPTIONS FOR BASIN UNITS (LINEAR METRE)





SOLID OAK D 21 5/8" xH13/16" Ref. 54061

BLUESTONE D 21 5/8" xH13/16" Ref. 54063

TWILIGHT D 21 5/8" xH13/16" Ref. 54066



**3 DRAWER UNIT** WITHOUT CERAMIC BASIN OAK OR STONE COUNTERTOP REQUIRED W31 1/2" x D17 3/4" x H34 1/4" Ref 52205-1 W39 3/8" x D17 3/4" x H34 1/4" Ref 52206-1

**3 DRAWER UNIT** WITHOUT CERAMIC BASIN W47 1/4" x D17 3/4" x H34 1/4" Ref 52207-1





WHITE CARRARA D 21 5/8" xH13/16" Ref. 54069



ANSTRUDE D 21 5/8" xH13/16" Ref. 54068

EASY

OAK

# STRUCTURE



### 3 SIZES **OPTION OF 8 FINISHES** OPTION OF WOOD OR WHITE LACQUER DRAWER FRONTS



STRUC-TURE



#### 3 DRAWER BASIN UNIT (INTEGRATED OAK COUNTERTOP)

W 31 ½" x D 21 5/8" x H 31 ½" (basin unit only L 73) Ref 58200

W 39 3/8" x D 21 5/8" x H 31 ½" (basin unit only L 93) Ref 58201

W 51 3/16" x D 21 5/8" x H 31 ½" (basin unit only L123) Ref 58202

#### COUNTERTOP OPTIONS FOR BASIN UNITS (LINEAR METRE)



BLUESTONE D 21 5/8"

xH13/16"

Ref. 54063



TWILIGHT D 21 5/8" xH13/16" Ref. 54066




# OPTION OF WOOD OR WHITE LACQUER DRAWER FRONTS



**3 DRAWER BASIN UNIT** (INTEGRATED OAK COUNTERTOP) W 31 ½" x D 21 5/8" x H 31 ½" > Ref 58200 W 39 3/8" x D 21 5/8" x H 31 ½" > Ref 58201 W 51 3/16" x D 21 5/8" x H 31 ½" > Ref 58202



WHITE CARRARA D 21 5/8" x H 1 3/16" Ref. 54069




ANSTRUDE D 21 5/8" x H 1 3/16" Ref. 54068



STRUC-TURE

21









BASIN UNIT IN SOLID OAK W35 7/16" x D19 11/16" x H4 3/4" > Ref 59000 W47 1/4" x D19 11/16" x H4 3/4" > Ref 59005 W63" x D19 11/16" x H4 3/4" > Ref 59010

3 SIZES Choice of 8 oiled finishes Removable storage included



STORAGE UNIT WITH 1 DRAWER W35 7/16" x D19 11/16" x H10 5/8" > Ref 59500



GRIS MOYEN


AIR

OAK



3 SIZES Option of ceramic basin or countertop in wood or stone CHOICE OF 8 OILED FINISHES OPTION OF WOOD OR WHITE LACQUER DRAWER FRONTS







STREAM LINE

25



#### COUNTERTOP OPTIONS FOR BASIN UNITS (LINEAR METRE)



SOLID OAK D 21 5/8" x H 1 3/16" Ref. 54061



Ref. 54063

TWILIGHT D 21 5/8" x H 1 3/16" Ref. 54066

WHITE CARRARA

D 21 5/8"

xH13/16"

Ref. 54069



ANSTRUDE D 21 5/8" x H 1 3/16" Ref. 54068





BASIN UNIT WITH 2 DRAWERS AND CERAMIC BASIN WITH 1 TAPHOLE W31 1/2" x D18 1/8" x H19 11/16" > Ref 11000 W39 3/8" x D18 1/8" x H19 11/16" > Ref 11005

#### WITHOUT BASIN

OAK OR STONE COUNTERTOP REQUIRED W31 1/2" x D18 1/8" x H19 11/16" > Ref 11001 W39 3/8" x D18 1/8" x H19 11/16" > Ref 11006



BASIN UNIT WITH 4 DRAWERS AND DOUBLE CERAMIC BASIN WITH 2 TAPHOLES W47 1/4" x D18 1/8" x H19 11/16" > Ref 11010

WITHOUT BASIN OAK OR STONE COUNTERTOP REQUIRED W47 1/4" x D18 1/8" x H19 11/16" > Ref 11011



#### WHITE LACQUER DRAWER FRONT



BASIN UNIT WITH 2 DRAWERS AND CERAMIC BASIN WITH 1 TAPHOLE W31 1/2" x D18 1/8" x H19 11/16" > Ref 11000-1 W39 3/8" x D18 1/8" x H19 11/16" > Ref 11005-1

WITHOUT BASIN OAK OR STONE COUNTERTOP REQUIRED W31 1/2" x D18 1/8" x H19 11/16" > Ref 11001-1 W39 3/8" x D18 1/8" x H19 11/16" > Ref 11006-1



BASIN UNIT WITH 4 DRAWERS AND DOUBLE CERAMIC BASIN WITH 2 TAPHOLES W47 1/4" x D18 1/8" x H19 11/16" > Ref 11010-1

WITHOUT BASIN OAK OR STONE COUNTERTOP REQUIRED W47 1/4" x D18 1/8" x H19 11/16" > Ref 11011-1 OAK

STREAM LINE

27




2 SIZES Basin unit, wall hanging or floor standing with black trim Choice of 8 oiled finishes







BASIN UNIT WITH 2 DRAWERS WALL HANGING W37" x D20 1/2" x H21 5/8" > Ref 10000-1 W52 3/4" x D20 1/2" x H21 5/8" > Ref 10010-1




BASIN UNIT WITH 2 DRAWERS FLOOR STANDING W52 3/4" x D20 1/2" x H31 7/8" > Ref 10011-1 W37" x D20 1/2" x H31 7/8" > Ref 10001-1



BELT









i size BASIN UNIT WITH REMOVABLE STORAGE AND CERAMIC BASIN CHOICE OF 8 OILED FINISHES



1 DRAWER UNIT WITH REMOVABLE STORAGE & WHITE CERAMIC BASIN W37 3/8" x D37 3/8" x H18 7/8" > Ref 56005



SOFT

31







1 DRAWER UNIT WITH REMOVABLE STORAGE & WHITE CERAMIC BASIN W37 3/8" x D18 7/8" x 35 7/16" > Ref 57005



#### FORM

#### i size BASIN UNIT WITH REMOVABLE STORAGE AND CERAMIC BASIN CHOICE OF 8 OILED FINISHES







ROOMSET: W 43 5/16" x D 16 9/16" x H 18 11/16" (excluding tap) 1 drawer unit W 43 5/16" ref 55010 White ceramic basin included Mirror W 35 7/16" x H 35 7/16" ref 0053 - 2 door Column W 15 ¾" ref 56020 Finish Huile Naturel

#### **3 SIZES BASIN INCLUDED (2 COLOURS) CHOICE OF 8 OILED FINISHES**



1 DRAWER UNIT WITH WHITE CERAMIC BASIN INCLUDED AVAILABLE WITH OR WITHOUT TAPHOLE W22 1/16" x D16 9/16" x H18 1/2" > Ref. 55000



1 DRAWER UNIT WITH WHITE CERAMIC BASIN INCLUDED AVAILABLE WITH OR WITHOUT TAPHOLE W31 1/2" x D16 9/16" x H18 1/2" > Ref. 55005





1 DRAWER UNIT WITH WHITE CERAMIC BASIN INCLUDED (OPTION OF 1 CENTRAL TAPHOLE OR 2 EACH SIDE) W43 5/16" x D16 9/16" x H18 1/2" > Ref. 55010





BASIC

1 DRAWER UNIT WITH MATT BLACK CERAMIC BASIN INCLUDED AVAILABLE WITH OR WITHOUT TAPHOLE W22 1/16" x D16 9/16" x H18 1/2" > Ref. 55000NM



#### 1 DRAWER UNIT

WITH MATT BLACK CERAMIC BASIN INCLUDED AVAILABLE WITH OR WITHOUT TAPHOLE W31 1/2" x D16 9/16" x H18 1/2" > Ref. 55005NM



#### 1 DRAWER UNIT

WITH MATT BLACK CERAMIC BASIN INCLUDED (OPTION OF 1 CENTRAL TAPHOLE OR 2 EACH SIDE) W43 5/16" x D16 9/16" x H18 1/2" > Ref. 55010NM

DRAWER WITH SOFT CLOSE SYSTEM

# FREE



ROOMSET: W 39 ¾" x D 21 5/8" x H 23 ¼" (excluding tap) 2 door unit W 39 ¾" ref 54005 2 doors ref CBTO-2 Oval basin ref 0017 - Mirror ref 0053 W 35 7/16" x H 35 7/16" Countertop in bluestone ref 54063 - Finish: Chene Naturel Ceruse Blanc Base: ref 54005-1





FREE











ROOMSET : W 39 ¾" x D 21 5/8" x H 23 ¼" (excluding Taps) - unit W 39 ¾" ref 54005 - 2 doors ref CBTO-2 Basin Ovale ref 0017 - Mirror W 39 ¾" ref 0054 Column ref 54050 - Poor ref CBTO-4 Countertop in Bluestone ref 54063 - Finish: Chene Naturel Ceruse Blanc





OAK

FREE





CHARCOAL



TO BE COMPLETED WITH: 2 DOORS (CHOICE OF 7 DESIGNS) - I COUNTERTOP (OAK OR STONE), OPTION OF DRILLED HOLES - OPTIONAL BASE (OAK OR WHITE METAL)

# BASIN UNITS & COLUMN WALL HANGING OR WITH BASE





To be ordered with 2 doors Optional base available W31 1/2" x D21 5/8" x H21 5/8" Ref. 54000

To be ordered with 2 doors Optional base available W39 3/4" x D21 5/8" x H21 5/8" Ref. 54005





Ref. CBTR-1 > ref 54000 Ref. CBTR-2 > ref 54005 Ref. CBTR-4 > ref 54050

Ref. CBTR-3 > ref 54010



Ref. CBTS-1 > ref 54000 Ref. CBTS-2 > ref 54005 Ref. CBTS-4 > ref 54050

Ref. CBTS-3 > ref 54010



Ref. CBTB-2 > ref 54005 Ref. CBTB-4 > ref 54050

Ref. CBTB-3 > ref 54010

To be ordered with 2 doors - Optional base available W47 1/4" x D21 5/8" x H21 5/8" > Ref. 54010



COUNTERTOP OPTIONS FOR BASIN UNITS (LINEAR METRE)



SOLID OAK D 21 5/8" xH13/16" Ref. 54061



BLUESTONE D 21 5/8" xH13/16" Ref. 54063

TWILIGHT D 21 5/8" xH13/16" Ref. 54066

WHITE CARRARA D 21 5/8" xH13/16" Ref. 54069



To be ordered with 1 door Optional base available

Ref. 54050

W17 5/16" x D15 3/4" x H70 7/8"

ANSTRUDE D 21 5/8" xH13/16" Ref. 54068



Ref. CBTC-1 > ref 54000 Ref. CBTC-3 > ref 54010 Ref. CBTC-2 > ref 54005 Ref. CBTC-4 > ref 54050



Ref. CCBT-1 > ref 54000 Ref. CCBT-3 > ref 54010 Ref. CCBT-2 > ref 54005 Ref. CCBT-4 > ref 54050



Ref. COBT-1 > ref 54000 Ref. COBT-3 > ref 54010 Ref. COBT-2 > ref 54005 Ref. COBT-4 > ref 54050 OAK

FREE



Ref. CBTO-1 > ref 54000 Ref. CBTO-3 > ref 54010

Ref. CBTO-2 > ref 54005 Ref. CBTO-4 > ref 54050







ROOMSET: W 39 ¾" x D 21 5/8" x H 29 ½" (excluding tap) 1 door unit W 39 ¾" ref 52005 - Countertop in Oak ref 54061 Tank basin ref 0003NM - Mirror ref 0061 W 31 ½" x H 27 9/16" 4 baskets ref 2054 - Finish SILVER GREY





ORIGIN

4 SIZES (WITH OR WITHOUT DOOR) - CHOICE OF 8 OILED FINISHES

TO BE COMPLETED WITH: I COUNTERTOP (OAK OR STONE), OPTION OF DRILLED HOLES **OPTIONAL SEAGRASS OR RATTAN BASKETS** 

## 1 BASIN UNITS





UNIT WITH DOOR W25 9/16" x D21 5/8" x H29 1/2" Ref. 52000

W25 9/16" x D21 5/8" x H29 1/2" Ref. 52001



UNIT WITH 2 DOORS W52 3/8" x D21 5/8" x H29 1/2" Ref. 52010



UNIT WITH DOOR W39 3/4" x D21 5/8" x H29 1/2" Ref. 52005



W39 3/4" x D21 5/8" x H29 1/2" Ref. 52006



UNIT WITH 2 DOORS W64 15/16" x D21 5/8" x H29 1/2" Ref. 52012

#### COUNTERTOP OPTIONS FOR BASIN UNITS (LINEAR METRE)



SOLID OAK D 21 5/8" xH13/16" Ref. 54061



xH13/16"

Ref. 54063



D 21 5/8"

xH13/16"

Ref. 54066



xH13/16" Ref. 54069



ANSTRUDE D 21 5/8" xH13/16" Ref. 54068



# 2 BASIN UNITS



W52 3/8" x D21 5/8" x H29 1/2" Ref. 52011



#### W64 15/16" x D21 5/8" x H29 1/2" Ref. 52013



SILVER GREY

ORIGIN

# EDITION



ROOMSET : W 36 5/16" x D 21 13/16" x H 35 7/16" (excluding taps) 2 doors Units W 36 5/16" ref 53000 - Basin ref 0035 Mirror W 31 1/2" x H 35 7/16" ref 0059 - Wall light ref 0044 Countertop in Oak ref 53051 - Finish Huilé Naturel





EDITION

4 SIZES - CHOICE OF 8 OILED FINISHES TO BE COMPLETED WITH: 1 COUNTERTOP (OAK OR STONE), OPTION OF DRILLED HOLES

# 1 BASIN UNITS



UNIT WITH 2 DOORS W36 5/16" x D21 13/16" x H35 7/16" Ref. 53000



UNIT WITH 2 DOORS W44 7/16" x D21 13/16" x H35 7/16" Ref. 53005



UNIT WITH 3 DOORS W56 1/2" x D21 3/16" x H35 7/16" Ref. 53010

#### COUNTERTOP OPTIONS FOR BASIN UNITS (LINEAR METRE)



DNE TWILIGHT 16" D 21 13/16"

xH13/16"

Ref. 53056

SOLID OAK D 21 13/16" x H 13/16" Ref. 53051

BLUESTONE D 21 13/16" x H 13/16" Ref. 53053



WHITE CARRARA D 21 13/16" x H 13/16" Ref. 54069



ANSTRUDE D 21 13/16" x H 13/16" Ref. 53058



# 2 BASIN UNITS



UNIT WITH 3 DOORS W64 9/16" x D21 3/16" x H35 7/16" Ref. 53015



GREIGE



EDITION





Countertop custom made in solid oak Stainless steel wall brackets sold separately

# COUNTERTOP MADE TO MEASURE

Countertop in solid OAK per linear feet (max 78 3/4") D 20 11/16" x H1 9/16" > Ref. 7015C

### UP TO A WIDTH OF W 47 1/4



Stainless steel wall bracket/pair H 7 7/8" x D20 1/2" Ref. 7011

#### ABOVE A WIDTH OF W 47 1/4




Stainless steel wall bracket/pair H10 5/8" x D20 1/2" Ref. 7012



# WALL BRACKETS

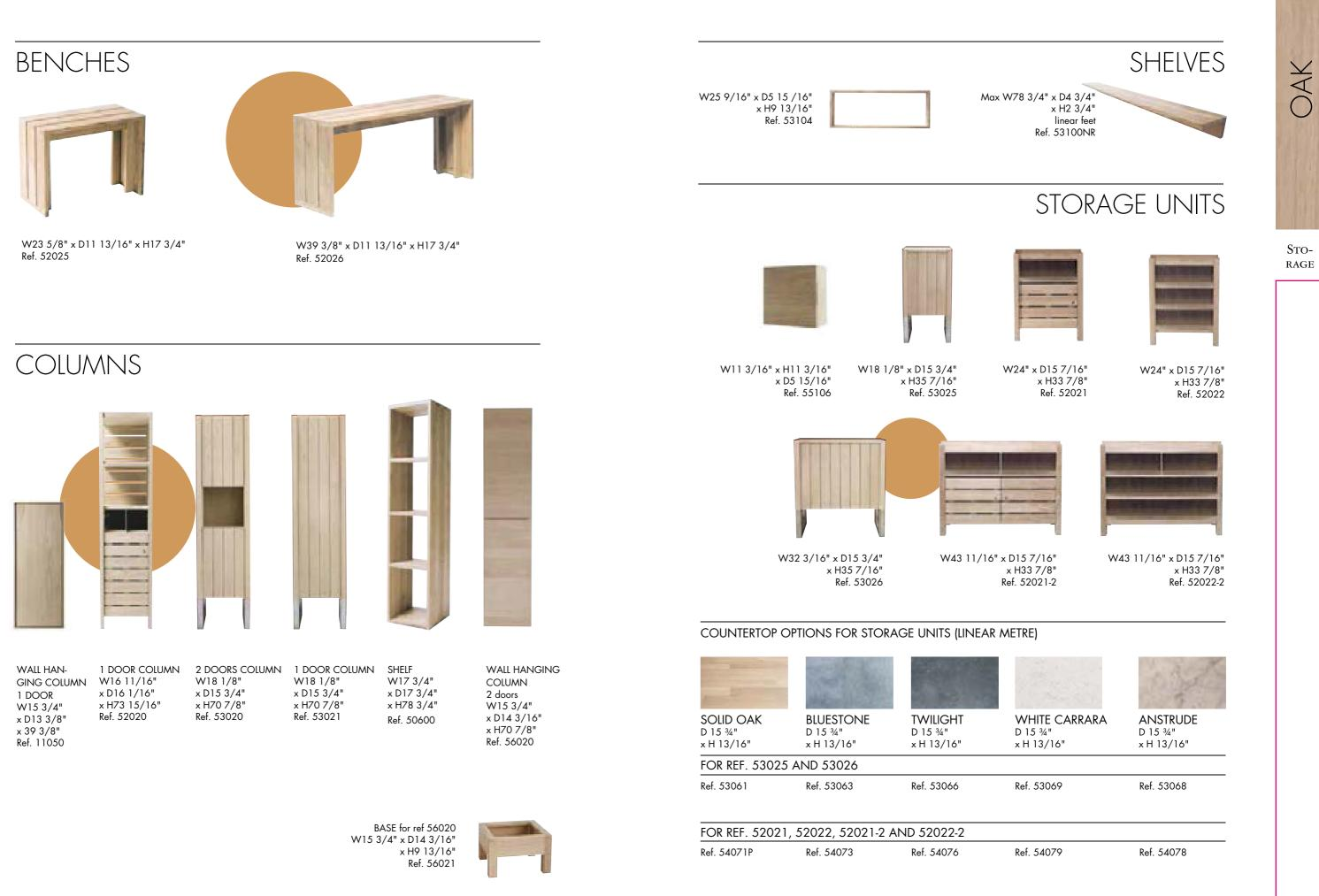
Stainless steel wall bracket in white/pair H 7 7/8" x D20 1/2" Ref. 7013



Stainless steel wall bracket in white/pair H10 5/8" x D20 1/2" Ref. 7014



NATURE



FOR REF. 5202	21, 52022, 52021-2	2 AND 52022-2
Ref. 54071P	Ref. 54073	Ref. 54076

# WASHROOM BASIN UNITS



W15 3/4" x D7 7/8" x H3 15/16" WALL MOUNTED BASIN UNIT (OPTIONAL BASIN & TAP) Ref. 56014 WITH WHITE BASIN ref 0004 drilled hole included Ref. 56014-1 WITH BLACK BASIN

ref 0004NM drilled hole included Ref. 56014-2



W12 13/16" x D10 5/8" x H19 11/16" WALL MOUNTED BASIN UNIT Ref. 56015 WITH WHITE BASIN ref. 0007 drilled hole included Ref. 56015-1 WITH BLACK BASIN ref. 0007NM drilled hole included Ref. 56015-2





W15 3/4" x D13 3/8" x H29 1/2" UNIT WITH DOOR WOOD COUNTERTOP WITHOUT BASIN Ref. 52016 STONE COUNTERTOP WITHOUT BASIN Ref. 52016P WOOD COUNTERTOP + WHITE BASIN ref. 0015 drilled hole included Ref. 52016-1 WOOD COUNTERTOP + BLACK BASIN ref. 0015NM drilled hole included Ref. 52016-2 STONE COUNTERTOP + WHITE BASIN ref. 0015 drilled hole included Ref. 52016-1

STONE COUNTERTOP + BLACK BASIN ref. 0015NM drilled hole included Ref. 52016P-2

OAK

Cloak -room



W15 3/4" x D15 3/4" x H5 1/8" WALL MOUNTED CORNER BASIN UNIT WITHOUT BASIN Ref. 52018 WITH WHITE BASIN ref. 0015 drilled hole included Ref. 52018-1 WITH BLACK BASIN ref. 0015nm drilled hole included Ref. 52018-2

# BATHROOM CABINETS



BATHROOM CABINET W25 9/16" x D6 5/16" x H31 1/2" > Ref. 0065





BATHROOM CABINET (TRYPTIQUE) W31 1/2" x D2 3/8" x H19 11/16" > Ref. 0140 W39 3/8" x D4 3/4" x H19 11/16" > Ref. 0141



W15 3/4" x H27 9/16" (frame 2 3/8) Ref. 0050 W19 11/16" x H27 9/16" (frame 2 3/8) Ref. 0051 W25 9/16" x H35 7/16" (frame 2 15/16) W52 3/8" x H35 7/16" (frame 3 3/8) Ref. 0052 W35 7/16" x H35 7/16" (frame 2 15/16) W64 15/16" x H35 7/16" Ref. 0053

W39 3/4" x H35 7/16" (frame 3 3/8) W78 3/4" x H39 3/8" (frame 3 15/16) Ref 0054 Ref. 0058 W47 1/4" x H35 7/16" W31 1/2" x H35 7/16" (frame 2 15/16) Ref. 0055 Ref. 0059 W43 5/16" x H35 7/16" (frame 2 15/16) Ref. 0056 Ref. 0060 Ref. 0057






Round mirror ø 19 11/16" Ref. 0134 Round mirror ø 31 1/2" Ref. 0136

# MIRRORS

# THIN FRAMED MIRRORS

W19 11/16" x H25 9/16" x D13/16" > Ref. 0121 W31 1/2" x H25 9/16" x D13/16" > Ref. 0122 W39 3/8" x H25 9/16" x D13/16" > Ref. 0123 W47 1/4" x H25 9/16" x D13/16" > Ref. 0124



W31 1/2" x H27 9/16" Ref. 0061

OAK

# $MIRROR \ LIGHTS \ * \ \text{screw fixing, transformer included}$







BRUSHED ALUMINIUM, SATIN FINISH 25W - HALOGEN 9 3/16" W Ref. 0040

BRUSHED ALUMINIUM, MATT FINISH 100W - HALOGEN 39 3/8" W Ref. 0041

POLISHED CHROME 25W - HALOGEN Ref. 0042



W6 11/16" x D14" x H6 1/2" Ref. 2054





BRUSHED ALUMINIUM, MATT FINISH BRUSHED ALUMINIUM, MATT FINISH 8W - 90 LEDS L(W) 19 11/16" Ref. 0043

BRUSHED ALUMINIUM, MATT FINISH 9W - 108 LEDS L(W) 23 5/8" Ref. 0044



W6 11/16" x D14" x H6 1/2" Ref. 2050





W19 11/16" x D5 1/8" x H1 3/16"/2" Ref. 53031



WALL TOWEL RAIL W31 1/2" x D7 7/8" x H1 3/16"/2" Ref. 53033



L 60 x D 50 x H 3 cm Ref 53034

### BASKETS



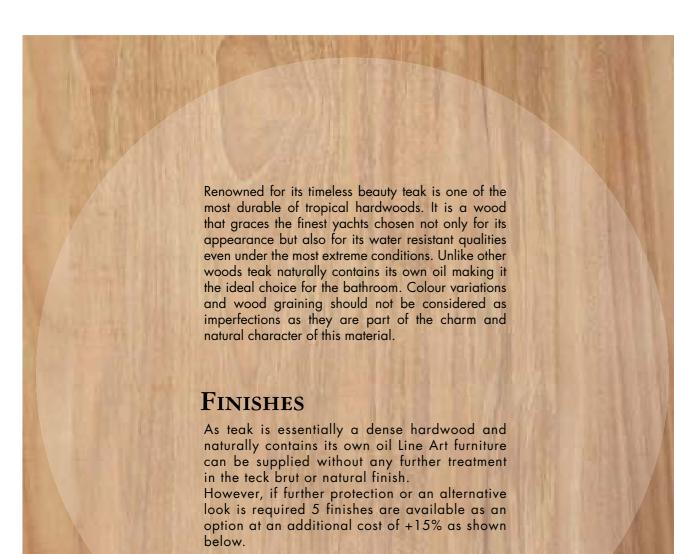
W17 5/16" x D14" x H6 1/2" Ref. 2055

W17 5/16" x D14" x H6 1/2" Ref. 2051 W19 5/16" x D16 1/8" x H8 1/4" Ref. 2052 W27 9/16" x D16 1/8" x H8 1/4" Ref. 2053

# SHOWER BOARDS



ACCES-SORIES





р 62 - 63



Huile naturelle 1L Réf. 0005 Huile dorée 1L Réf. 0006


p 64 - 65	STREAMLINE
p 66 - 69	ORIGIN
p 70 - 77	CUBE
p 78 - 81	URBAN
p 82 - 85	NOMAD
p 86 - 87	PURE
p 88 - 89	NATURE
p 90 - 91	Benches & columns
p 92 - 93	Cloakroom
p 94 - 97	Mirrors & accessories

AIR

TEAK









BASIN UNIT W35 7/16" x D19 11/16" x H4 3/4" > Ref 9000 W47 1/4" x D19 11/16" x H4 3/4" > Ref 9005 W63" x D19 11/16" x H4 3/4" > Ref 9010 3 SIZES Choice of 5 oiled finished Removable storage included



STORAGE UNIT W35 7/16" x D19 11/16" x H10 5/8" > Ref 9500 TEAK

AIR



3 SIZES Option of ceramic basin or countertop in wood or stone Choice of 5 oiled finished







2 DRAWER UNIT WITHOUT CERAMIC BASIN TEAK OR STONE COUNTERTOP REQUIRED W31 1/2" x D18 1/8" x H19 11/16" > Ref 1001 W39 3/8" x D18 1/8" x H19 11/16" > Ref 1006



4 DRAWER UNIT WITHOUT CERAMIC BASIN TEAK OR STONE COUNTERTOP REQUIRED W47 1/4" x D18 1/8" x H19 11/16" > Ref 1011



STREAM LINE







ROOMSET : W 64 15/16" x D 21 5/8" x H 30 11/16" (excluding taps) 2 doors units W 64 15/16" ref 2012 Countertop in Bluestone ref 4063 2 Tondo basins ref 0012 - Seagrass basket ref 2051 x2 ROOMSET : W 25 9/16" x D 21 5/8" x H 30 11/16" and W 39 ¾" x D 21 5/8" x H 30 11/16" (excluding taps) - 1 door unit W 25 9/16" ref 2000 - Countertop in Teak ref 4061 1 door unit W 39 ¾" ref 2005 - Countertop in Teak ref 4061 4 Seagrass baskets ref 2050 - Basin ref 0002 - Mirror with storage W 36 ¼" ref 0029

\* Optional teak finishes available (see p60).

67

ORIGIN

TEAK

#### 4 SIZES (WITH OR WITHOUT DOOR)

TO BE COMPLETED WITH: 1 COUNTERTOP (TEAK OR STONE), OPTION OF DRILLED HOLES

**Optional** oiled finishes and **Optional** seagrass or rattan baskets

# 1 BASIN UNITS



UNIT WITH DOOR W25 9/16" x D21 5/8" x H29 1/2" Ref. 2000



UNIT WITH DOOR W39 3/4" x D21 5/8" x H29 1/2" Ref. 2005



W25 9/16" x D21 5/8" x H29 1/2" Ref. 2001



W39 3/4" x D21 5/8" x H29 1/2" Ref. 2006



UNIT WITH 2 DOORS W52 3/8" x D21 5/8" x H29 1/2" Ref. 2010



UNIT WITH 2 DOORS W64 15/16" x D21 5/8" x H29 1/2" Ref. 2012

#### COUNTERTOP OPTIONS FOR BASIN UNITS (LINEAR METRE)



SOLID TEAK D 21 5/8" x H 1 3/16" Ref. 4061



 BLUESTONE
 TWILIGHT

 D 21 5/8"
 D 21 5/8"

 x H 1 3/16"
 x H 1 3/16"

 Ref. 4063
 Ref. 4066



WHITE CARRARA D 21 5/8" x H 1 3/16" Ref. 4069



ANSTRUDE D 21 5/8" x H 1 3/16" Ref. 4068



# 2 BASIN UNITS




W52 3/8" x D21 5/8" x H29 1/2" Ref. 2011



W64 15/16" x D21 5/8" x H29 1/2" Ref. 2013



ORIGIN





ROOMSET : W 52 5/8" x D 20 ½" x H 17 5/16" (excluding Taps) - unit W 52 5/8" ref 5020 - 2 doors ref OBTR 2 basins Cup ref 0016 - 2 mirrors W 15 ¾" ref 0020 + bench ref 2025






ROOMSET : W 33 1/16" x D 20 ½" x H 17 5/16" and W 19 11/16" x D 18 7/8" x H 11 13/16" (excluding Taps) - unit W 33 1/16" ref 5010 - 1 door ref 00BT 1 drawer unit W 19 11/16" ref 5111 – 1 basin ring ref 0009 - mirror W 27 9/16" ref 0020

TEAK

CUBE

71



ROOMSET : W40 15/16" x D20 ½" x H17 5/16" (excluding Taps) - unit W40 15/16" ref 5015 - 2 doors ref OBTB Tank basin ref 0003 - mirror W27 9/16" ref 0020





ROOMSET : W33 1/16" x D20 ½" x H17 5/16" and W19 11/16" x D18 7/8" x H11 13/16" (excluding Taps) - unit W33 1/16" ref 5010 - 1 door ref OBTSL and 1 door ref OATSL 1 drawer unit W19 11/16" ref 5117 - 1 basin ring ref 0009 - 1 mirror W27 9/16" ref 0020



CUBE

#### **BASIN UNITS**



UNIT WITHOUT DOOR to be ordered with 1 large door W21 1/4" x D20 1/2" x H17 5/16" Ref. 5000



UNIT WITHOUT DOOR to be ordered with 2 small doors W25 3/16" x D20 1/2" x H17 5/16" Ref. 5005



UNIT WITHOUT DOOR to be ordered with 1 large door and 1 small door W33 1/16" x D20 1/2" x H17 5/16" Ref. 5010





UNIT WITHOUT DOOR to be ordered with 1 small door W11 13/16" x D9 13/16" x H11 13/16" Ref. 5100





UNIT WITHOUT DOOR to be ordered with 2 large doors W40 15/16" x D20 1/2" x H17 5/16" Ref. 5015



UNIT WITHOUT DOOR to be ordered with 2 large doors W52 5/8" x D20 1/2" x H17 5/16" Ref. 5020





UNIT WITHOUT DOOR to be ordered with 1 large door W19 11/16" x D18 1/8" x H11 13/16' Ref. 5110

#### COUNTERTOP OPTIONS FOR BASIN UNITS



BLUE STONE D 20 7/8" xH13/16" Ref. 4063



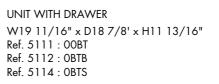
TWILIGHT D 20 7/8" ×H13/16" Ref. 4066

WHITE CARRARA D 20 7/8" xH13/16" Ref. 4069



ANSTRUDE D 20 7/8" xH13/16" Ref. 4068





#### STORAGE UNITS

UNIT WITHOUT DOOR to be ordered with 1 small door W11 13/16" x D18 1/8" x H11 13/16" Ref. 5105

UNIT WITHOUT DOOR to be ordered with 1 large door and 1 small door W31 1/2" x D18 1/8" x H11 13/16" Ref. 5115



CUBE



UNIT WITH DRAWER W19 11/16" x D18 7/8' x H11 13/16" Ref. 5113 : OBTR Ref. 5116 : OBTT Ref. 5117 : OBTSL Ref. 5118 : 0BTO

# DOORS SMALL MODELS : SUITABLE FOR REFERENCES : 5005 ,5010, 5100, 5105, 5117 W11 13/16" x D13/16" x H11 13/16"





Ref. OOAT

Ref. OATB



Ref. OATO



Ref. OATS



Ref. OATR



Ref. OATSL



Ref. OATT







Ref. OOBT

Ref. OBTO

Ref. OBTR



Ref. OBTSL







#### \* OPTIONAL TEAK FINISHES AVAILABLE (SEE P60).





Ref. OBTT

CUBE

TEAK

#### EXAMPLE: STORAGE UNIT WITH DOORS REF. OOAT & REF. OOBT








ROOMSET : W47 ¼" x D20 ½" x H19 11/16" (excluding Taps) - 2 drawer unit W47 ¼" ref 6010 2 basinPetit Carré ref 0010 - mirror W47 ¼" ref 0024 1 bench W23 5/8" ref 2025

ROOMSET : W47 ¼" x D20 ½" x H19 11/16" (excluding Taps) - 2 drawer unit W47 ¼" ref 6010 basin Tondo ref 0012 mirror W19 11/16" ref 0031





URBAN

Accessories & Storage P90 - 97

#### 3 SIZES - TO BE COMPLETED WITH: OPTIONAL REMOVABLE STORAGE

OPTIONAL STONE COUNTERTOP WITH DRILLED HOLES AND OPTIONAL OILED FINISHES

## BASIN UNITS



UNIT WITH 2 DRAWERS W47 1/4" x D20 1/2" x H19 11/16" Ref. 6010



UNIT WITH 1 DRAWER W35 7/16" x D20 1/2" x H19 11/16" Ref. 6005



UNIT WITH 1 DRAWER W19 11/16" x D20 1/2" x H19 11/16" Ref. 6000



#### COUNTERTOP OPTIONS FOR BASIN UNITS



BLUE STONE D 20 7/8" x H1 3/16" Ref. 4063



TWILIGHT D 20 7/8" x H1 3/16" Ref. 4066

WHITE CARRARA D 20 7/8" x H1 3/16" Ref. 4069



ANSTRUDE D 20 7/8" x H1 3/16" Ref. 4068



REMOVABLE STORAGE FOR BASIN UNIT OPTIONAL REMOVABLE STORAGE W13 9/16" x D13 7/8" x H5 15/16" Ref. 6090



## STORAGE UNIT




STORAGE UNIT WITH 1 DRAWER W19 11/16" x D20 1/2" x H15 3/4" Ref. 6100

URBAN

# 



ROOMSET : W47 ¼" x D21 5/5" x H35 7/16" and W17 ¾" x D17 ¾" x H78 ¾" (excluding Taps) - 2 doors unit W 35 7/16" ref 4010 1 drawer unit W11 13/16" ref 4015 - countertop W47 ¼" ref 4061 soprapiano basin ref 0035 - mirror W39 ¾" ref 0023 - column W17 ¾" ref 0600





NOMAD

CHOICE OF 7 MODULAR UNITS TO BE COMPLETED WITH: I COUNTERTOP (TEAK OR STONE), OPTION OF DRILLED HOLES AND OPTIONAL OILED FINISHES

#### DOORS



UNIT WITH DOOR W17 3/4" x D21 1/16" x H34 1/4" Ref. 4000



UNIT WITH DOOR W23 5/8" x D21 1/16" x H34 1/4" Ref. 4005



UNIT WITH 2 DOORS W35 7/16 x D21 1/16" x H34 1/4" Ref. 4010





TOWEL RAIL UNIT W7 7/8" x D21 1/16" x H34 1/4" Ref. 4025

### DRAWER UNITS



UNIT WITH DRAWER W11 13/16" x D21 1/16" x H34 1/4" Ref. 4015



UNIT WITH 3 DRAWERS W15 3/4" x D21 1/16" x H34 1/4" Ref. 4020

#### UNITS SUITABLE WITH COUNTERTOP (LINEAR METER)





That

SOLID TEAK D 21 5/8" x H 1 3/16" Ref. 4061

BLUESTONE D 21 5/8" x H 1 3/16" Ref. 4063 TWILIGHT D 21 5/8" x H 1 3/16" Ref. 4066

84

#### LAUNDRY UNIT



LAUNDRY UNIT W17 3/4" x D21 1/16" x H34 1/4" Ref. 4030







WHITE CARRARA D 21 5/8" x H 1 3/16" Ref. 4069



ANSTRUDE D 21 5/8" x H 1 3/16" Ref. 4068



TEAK





ROOMSET: W 39 ¾" x D 22 1/16" x H 35 7/16" (excluding tap) 1 drawer unit W 39 ¾" ref 3005 Countertop in Azul Verde ref 3057 Soprapiano basin ref 0035 Mirror ref 0024 W 35 7/16" x H 47 ¼" 4 SIZES - TO BE COMPLETED WITH: I COUNTERTOP (TEAK OR STONE), OPTION OF DRILLED HOLES **OPTIONAL OILED FINISHES AND OPTIONAL SEAGRASS BASKETS** 

#### BASIN UNITS



W25 9/16" x D22 1/16" x H34 1/4"

W39 3/4" x D22 1/16" x H34 1/4"

UNIT WITH DRAWER

Ref.3000

Ref.3005



Ref. 3010NR Ref. 3015NR

#### COUNTERTOP OPTIONS FOR BASIN UNITS (LINEAR METRE)











SOLID TEAK D 22 1/16" xH13/16:45/16 Ref. 3051

BLUESTONE D 22 1/16" xH13/16:45/16 Ref. 3053

TWILIGHT D 22 1/16" xH13/16:45/16 Ref. 3056

#### 2 BASIN UNITS

UNIT WITH 2 DRAWERS W52 3/8" x D22 1/16" x H34 1/4" W64 15/16" x D22 1/16" x H34 1/4"



WHITE CARRARA D 22 1/16" xH13/16:45/16 Ref. 4069



ANSTRUDE D 22 1/16" xH13/16:45/16 Ref. 3058



PURE

# NATURE

ROOMSET - W 23 5/8" x D 20 1/2" x H 1 9/16" (Excluding taps) - unit 23 5/8" ref 7000 petit carre basin ref 0071 stainless steel brackets ref 7011



#### MIRRORS IN RECYCLED TEAK



x D1 3/16"

Ref. 0070

88



W23 5/8" x H27 9/16"

x D1 3/16"

Ref. 0071



x D1 3/16"

Ref. 0072



W35 7/16" x H35 7/16" x D1 3/16" Ref. 0073

W47 1/4" x H35 7/16"

Countertop custom made in plantation teak (maximum w 78 3/4") AVAILABLE IN RECYCLED TEAK IN 3 SIZES STAINLESS STEEL WALL BRACKETS SOLD SEPARATELY

Countertop in solid teak D 20 11/16" x H1 9/16" > Ref. 7015

#### COUNTERTOP IN RECYCLED TEAK

To be ordered with a pair of brackets H7 7/8" x D20 1/2" W23 5/8" x D20 1/2" x H1 9/16" Ref. 7000

To be ordered with a pair of brackets H7 7/8" x D20 1/2" W35 7/16" x D20 1/2" x H1 9/16" Ref. 7005

#### UP TO A WIDTH OF W 47.1/4 :



STAINLESS STEEL WALL BRACKET/PAIR H 7 7/8" x D20 1/2" Ref. 7011

#### ABOVE A WIDTH OF W 47 1/4 :



STAINLESS STEEL WALL BRACKET/PAIR H10 5/8" x D20 1/2" Ref. 7012

W15 3/4" x H27 9/16"



To be ordered with a pair of brackets H10 5/8" x D20 1/2" W47 1/4" x D20 1/2" x H1 9/16" Ref. 7010

## WALL BRACKETS



STAINLESS STEEL WALL BRACKET IN WHITE/PAIR H 7 7/8" x D20 1/2" Ref. 7013

STAINLESS STEEL WALL BRACKET IN WHITE/PAIR H10 5/8" x D20 1/2" Ref. 7014



NATURE

#### BENCHES



W23 5/8" x D11 13/16" x H17 3/4" Ref. 2025





W39 3/8" x D11 13/16" x H17 3/4" Ref. 2026







x 39 3/8"

Ref. 1050

2 DOORS COLUMN W15 3/4" x D15 3/4" x H70 /8" Ref. 3020 Ref. 2020

4 DOORS COLUMN W28 7/8" x D15 3/4" x H70 7/8" Ref. 3020-2 SHELF W17 3/4" x D17 3/4" x H78 3/4" Ref. 0600

COLUMN 2 DOORS W15 3/4" x D14 3/16" x H70 7/8"

Ref. 6020





Ref. 3105

W25 9/16" x D5 15 /16" x H9 13/16" Ref. 3104 High storage W39 3/4" x D5 5/16" x H9 13/16"



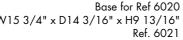
W24" x D15 7/16" W43 11/16" x D15 7/16" x H33 7/8" x H33 7/8" Ref. 2021 Ref. 2021-2

#### COUNTERTOP OPTIONS FOR STORAGE UNITS (LINEAR METRE)



Ref. 4076

COLUMNS AND STORAGE UNITS SUITABLE WITH BASKETS REF 2050-2051-2054 AND 2055 (SEE P89)



W15 3/4" x D14 3/16" x H9 13/16"



90



#### STORAGE UNITS



W24" x D15 7/16" x H33 7/8" Ref. 2022

W43 11/16" x D15 7/16" x H33 7/8" Ref. 2022-2



STO-RAGE





WHITE CARRARA D 15 7/16" xH13/16" Ref. 4069



ANSTRUDE D 15 7/16" ×H13/16" Ref. 4078

## WASHROOM BASIN UNITS



W15 3/4" x D7 7/8" x H3 15/16" WALL UNIT

WITHOUT BASIN Ref. 6014 WITH WHITE BASIN Ref 0004 Drilled hole included Ref. 6014-1 WITH BLACK BASIN Ref 0004NM Drilled hole included Ref. 6014-2



W12 13/16" x D10 5/8" x H19 11/16" WALL MOUNTED UNIT WITHOUT BASIN Ref. 6015 WITH WHITE BASIN Ref 0007 drilled hole included Ref. 6015-1 WITH BLACK BASIN Ref 0007NM drilled hole included

Ref. 6015-2



W20 7/8" x D10 7/16" x H19 11/16" WALL MOUNTED UNIT

WITH 1 DOOR (left hand hinges) but without basin Ref. 6016

Wall mounted unit WITH 1 DOOR (right hand hinges) but without basin Ref. 6017

Wall mounted unit WITH 1 DOOR (left hand hinges) with basin 0033 drilled hole included Ref. 6016-1

Wall mounted unit WITH 1 DOOR (right hand hinges) with basin 0033 drilled hole included Ref. 6017-2





W15 3/4" x D13 3/8" x H29 1/2" CLOAKROOM UNIT WITH TEAK COUNTERTOP BUT WITHOUT BASIN Ref. 2016 WITH STONE COUNTERTOP BUT WITHOUT BASIN Ref. 2016P WITH A TEAK COUNTERTOP WITH WHITE BASIN Ref 0015, drilled hole included Ref. 2016-1 WITH A TEAK COUNTERTOP WITH BLACK BASIN Ref 0015NM, drilled hole included Ref. 2016-2 WITH A STONE COUNTERTOP WITH WHITE BASIN Ref 0015, drilled hole included Ref. 2016P-1 WITH A STONE COUNTERTOP WITH BLACK BASIN Ref 0015NM, drilled hole included Ref. 2016P-2



W15 3/4" x D15 3/4" x H5 1/8" WALL MOUNTED CORNER BASIN UNIT WITHOUT BASIN Ref. 2018 WITH WHITE BASIN ref 0015 Drilled hole included Ref. 2018-1 WITH BLACK BASIN ref 0015NM Drilled hole included Ref. 2018-2



Cloak -room

#### BATHROOM CABINETS



BATHROOM CABINET W25 9/16" x D6 5/16" x H31 1/2" > Ref. 0032



BATHROOM CABINET (TRYPTIQUE) W31 1/2" x D2 3/8" x H19 11/16" > Ref. 0170 W39 3/8" x D4 3/4" x H19 11/16" > Ref. 0171



MIRROR WITH STORAGE W36 1/4" x H36 1/4" x D5 15/16' . Ref. 0029





W25 9/16" x H35 7/16" x D7 11/16" Ref. 0030





Round mirrors ø 19 11/16" Ref. 0164 Round mirrors ø 31 1/2" Ref. 0166

#### MIRRORS

W15 3/4" x H27 9/16" (frame 2 3/8") Ref. 0020

W25 9/16" x H35 7/16" (frame 2 15/16") . Ref. 0021

W35 7/16" x H35 7/16" (frame 2 15/16") , Ref. 0022

W39 3/4" x H35 7/16" (frame 3 3/8") Ref 0023

W47 1/4" x H35 7/16" Ref. 0024

W52 3/8" x H35 7/16" (frame 3 3/8") Ref. 0025

W64 15/16" x H35 7/16" Ref. 0026

W78 3/4" x H39 3/8" (frame 3 15/16") , Ref. 0027

W19 11/16" x H27 9/16" (frame 2 3/8") . Ref. 0031

W31 1/2" x H27 9/16" > Ref. 0037



MIR-RORS

## $\mathsf{MIRROR}\ \mathsf{LIGHTS}\ \star \mathsf{screw}\ \mathsf{fixing}, \mathsf{transformer}\ \mathsf{included}$



BRUSHED ALUMINIUM, MATT FINISH BRUSHED ALUMINIUM, MATT FINISH 8W - 90 LEDS L(W) 19 11/16" Ref. 0043

BRUSHED ALUMINIUM, MATT FINISH 9W - 108 LEDS L(W) 23 5/8" Ref. 0044



W6 11/16" x D14" x H6 1/2" Ref. 2054



W6 11/16" x D14" x H6 1/2" Ref. 2050

#### TOWEL RAILS



W 29.5/16\*xD 25.9/16\* xH 41 15/16 Ref. 3030



W 26 3/16 x D 11 x H 25 13/16 Ref. 2030



WALL TOWEL RAIL W31 1/2" x D7 7/8" x H1 3/16"/2" Ref. 3033



W 19 11/16" x D5 1/8" x H1 3/16"/2" Ref. 3031

#### LAUNDRY BASKET WITH REMOVABLE LINER



W19 7/16" x D19 7/16" x H30 1/8" Ref. 3032





W175/16" x D14" x H6 1/2" Ref. 2055



W175/16" x D14" x H6 1/2" Ref. 2051 W195/16" x D16 1/8" x H8 1/4" Ref. 2052 W279/16" x D16 1/8" x H8 1/4" Ref. 2053





L 60 x D 50 x H 3 cm Ref. 3034

97

TEAK

ACCES-SORIES



# BASINS

р 100 - 103	CERAMIC COUNTERTOP BASINS
p 104 - 105	Cloakroom basins, Recessed & shallow basins
p 106	Stone basins
p 107	Taps

BASINS

## COUNTERTOP BASINS (CERAMIC)



BASIN W20 7/8" x D16 9/16" x H6 1/8" Ref. 0002



RING D16 9/16" x H6 1 /8" Ref. 0009



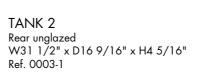
TANK Rear unglazed W21 5/8" x D16 9/16" x H4 5/16" Ref. 0003





ECCLIPSE D21 1/16"/17 1/2" x H7 1/16"/5 11/16" Ref. 0014







TANK 3 Rear unglazed Option of 1 central taphole or 2 each side W43 5/16" x D16 9/16" x H4 5/16" Ref. 0003-2



TANK MATT BLACK Rear unglazed W21 5/8" x D16 9/16" x H4 5/16" Ref. 0003 NM



SLIM W29 3/4" x D17 1/2" x H5 11/16" White Ref 0038



TANK 2 MATT BLACK Rear unglazed W31 1/2" x D16 9/16" x H4 5/16" Ref. 0003-1 NM



TANK 3 MATT BLACK Rear unglazed Option of 1 central taphole or 2 each side W43 5/16" x D16 9/16" x H4 5/16" Ref. 0003-2 NM

# COUNTERTOP BASINS (CERAMIC)



PETIT CARRÉ W14 3/8" x 14 3/8" x H4 1/8" Ref. 0010



SPOT 1 D14 15/16" x H5 1/8" White Ref 0015-1



CUP D16 5/16" x H4 3/4" Ref. 0016



PETIT CARRÉ MATT BLACK W14 3/8" x 14 3/8" x H4 1/8" Ref. 0010 NM



SPOT 1 Black Ref 001*5*-1NM



RONDINARA D16 5/16" x H4 1/8" Ref. 0013



RECTANGULAIRE W20 7/8" x D14 9/16" x H4 15/16" Ref. 0011



LENTE W37 3/8" x D15 15/16" x H6 1/8" White Ref 0028



TONDO D18 1/8" x H5 1/2" Ref. 0012



OVALE W21 1/16" D16 5/16" x H5 5/16" Ref. 0017



SOLEIL SINGLE D18 1/2" x H7 1/4" Ref. 0008



TONDO MATT BLACK D18 1/8" x H5 1/2" Ref. 0012 NM

#### CLOAKROOM BASINS



MINI SPOT D 10 1/16" x H 4 ¾" without overflow Ref. 0004



MINI SPOT MATT BLACK D 10 1/16" x H 4 ¾" without overflow Ref. 0004NM



CUBO W11 13/16" x D11 13/16" x H11" Ref. 001



RECTANGULARE SOPRAPIANO W20 7/8" x D13 3/4" Recessed basin with overflow Ref. 0035



SPOT D12 5/8" x H5 5/16" without overflow Ref. 0015



SPOT MATT BLACK D12 5/8" x H5 5/16" without overflow Ref. 0015 NM



CUBO W11 13/16" x D11 13/16" x H11" Ref 001 NM



RECTANGULARE SOTTOPIANO W21 7/8" x D15 3/16" Underhung basin with overflow Ref. 0034



PICCOLO W12 13/16" x D10 5/8" x H3 15/16" without overflow (rear unglazed) Ref. 0007



PICCOLO W12 13/16" x D10 5/8" x H3 15/16" without overflow (rear unglazed) Ref. 0007 NM



BRIDGE W20 7/8" x D10 7/16" x H5 11/16" with overflow Ref. 0033



PURO - OVALE W25 9/16" x D13 3/4" x H2 3/4" Ref 0039 R

#### RECESSED BASINS



SOPRAPIANO D16 9/16" x H8 1/16" Recessed basin with overflow Ref. 0019



SOTTOPIANO D16 9/16" x H8 1/16" Underhung basin with overflow Ref. 0018

#### SHALLOW BASINS WITHOUT OVERFLOW

PURO - RECTANGLE W21 5/8" x D13 3/4" x H2 3/4" Ref 0039 W29 1/2" x D13 3/4" x H2 3/4" Ref 0039-1

#### STONE BASINS WITHOUT OVERFLOW



W14 3/8" x 14 3/8" x H4 1/8" Ref. 0010 PN



W14 3/8" x D14 3/8" x H4 1/8" Ref. 0010 PB



D18 1/8" x H5 1/2" Ref. 0012 PN



D18 1/8" x H5 1/2" Ref. 0012 PB

#### MAINTENANCE

## WOOD CARE

Line Art offers 2 types of wood: Teak and Oak.

We recommend the following:

- Avoid leaving liquids on any flat surfaces and wipe water splashes away after use.

- Avoid the use of corrosive or acid based cleaning products.

#### MAINTENANCE OF FURNITURE IN THE NATURAL FINISH

For routine maintenance of natural teak, clean the surfaces with soapy water (non acidic) on a regular basis.

#### MAINTENANCE OF FURNITURE (TEAK AND OAK) IN OILED FINISHES

#### **REGULAR MAINTENANCE:**

Rubio Surface Care is recommended for cleaning and maintaining the finish of oiled wood surfaces

#### SPECIFIC MAINTENANCE:

Specific Maintenance: Refreshing Spray ref 0005R Restores the original character and sheen of the wood.

## LACQUER FINISH

The white drawer fronts are finished with 4 layers of lacquer polished after each coat to ensure a perfect and highly durable surface. For regular cleaning do not use abrasive cleaners or sponges particularly those containing acetone, white spirit or solvent. Use a soft cloth or paper towel with warm water wiping in a circular motion before drying.

## NATURAL STONE

Line Art combines solid wood with countertops and basins in natural stone.

Natural stone is often preferred for its exclusive appearance and practicality having been treated to prevent any water absorption.

Variations in the colour and veining of these natural stones should not be considered as defects as this is a feature of the charm and unique character of these materials.

We recommend the following:

- Wipe any water splashes after use in order to avoid lime deposits.

- Avoid the use of any acid based products which can be corrosive and cause permanent marking of the stone.

#### **REGULAR MAINTENANCE :**

Lithofin MN Easy Clean ref Cleans, protects and maintains the appearance of the natural stone.





Bluestone




Twilight



White Carrara




Anstrude











1 size - Option of 8 finishes REF 53200





STRUCTURE







3 sizes - Option of 8 finishes Option of 2 drawers with shelf or 3 drawers Option of ceramic basin or countertop in wood or stone

REF	52200 52200-1	52201 52201-1	52202 52202-1
DRAWERS	2	2	2
Width	31 1/2"	39 3/8"	47 1/4"

REF	52205 52205-1	52206 52206-1	52207 52207-1
DRAWERS	3	3	3
Width	31 1/2"	39 3/8"	47 1/4"

#### 1 size choice of 8 oiled finishes option of 2 door designs wall option or freestanding

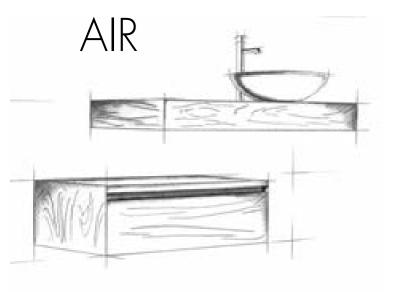
REF	58100	58101	58100-1	58101-1
Doors	2	2	2	2
FREESTANDING		I		I
WALL OPTION	I		I	
Width	31 1/2"	31 1/2"	31 1/2"	31 1/2"

3 sizes

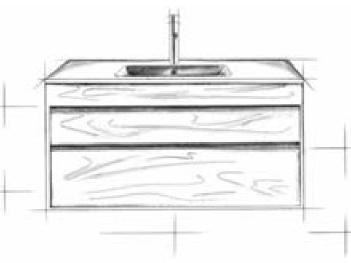
option of 8 finishes

option of wood or white lacquer drawer fronts

REF	58200 58200-1	58201 58201-1	58202 58202-1
DRAWERS	3	3	3
Width	31 1/2"	39 3/8"	51 3/16



## STREAMLINE



3 sizes. To be c - Choice of 8 oi	•	n:	
1 BASIN	Ref 59000	Ref 59005	Ref 59010
Width	35 7/16"	47 1/4"	63"
DRAWER UNIT	Ref 59500	-	
Width	35 7/16"	_	

#### 3 sizes


Option of ceramic basin or countertop in wood or stone Choice of 8 oiled finishes

option of wood or white lacquer drawer fronts

DRAWERS	2	2	4
Width	31 1/2"	39 3/8"	47 1/4"
	11001-1	11006-1	11011-1
REF	11001	11006	11011
DEE	11000-1	11005-1	11010-1
	11000	11005	11010

i Column	Ref 11050
Width	15 3/4"

## FREE




3 sizes. To be completed with: - 2 doors (choice of 7 designs) - 1 countertop (oak or stone), option of drilled holes - Optional base (oak or white painted) - Choice of 8 oiled finishes

- 1 BASIN Doors
- Width
- 1 Column

Width

## ORIGIN




EDITION

1 BASIN	Ref 52000	Ref 52001	Ref 52005	Ref 52006
Doors	I	-	I	-
Width	25 9/16"	25 9/16"	39 3/4"	39 3/4"
2 BASINS	Ref 52010	Ref 52011	Ref 52012	Ref 52013
Doors	2	-	2	-
Width	52 3/8"	52 3/8"	64 15/16"	64 15/16"

- Choice of 8 oiled finishes
- 1 BASIN Doors Width 2 BASINS DOORS Width

# BELT



2 sizes - wall hanging
Choice of 8 oiled finishes

Ref	10000-1	10010-1	
Width	37"	52 3/4"	

#### 2 sizes.

- Freestanding

- Black frame

Ref	10001-1	10011-1	
Width	37"	52 3/4"	

II4

<b>Ref 54000</b>	Ref 54005	Ref 54010
2	2	2
31 1/2"	39 3/4"	47 1/4"
	_	
Ref 54050		
17 5/16"		

4 sizes (with or without door). To be completed with: - 1 countertop (oak or stone), option of drilled holes - Choice of 8 oiled finishes - Optional seagrass or rattan baskets

4 sizes. To be completed with:

- 1 countertop (oak or stone), option of drilled holes

Ref 53000	_	
2	_	
36 5/16"		
	_	
Ref 53005	Ref 53010	Ref 53015
Ref 53005 2	Ref 53010 3	Ref 53015 3


## BASIC



3 sizes. Basin included (2 colours) - Choice of 8 oiled finishes

1 BASIN	Ref 55000	Ref 55005	Ref 55010
DRAWERS	I	I	I
Width	22 1/16"	31 1/2"	43 5/16"

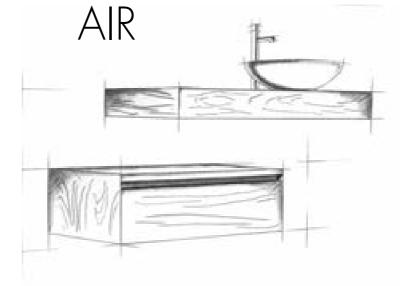
## NATURE



Countertop available up to 20 1/2" wide (width maxi 78 3/4" - D 20 11/16" - H1 9/16")

- Choice of 8 oiled finishes

- Wall brackets in stainless steel or white painted



## STREAMLINE

ORIGIN





3 sizes

- 1 BASIN
- Doors
- Width
- 2 BASIN
- Doors
- Width

FORM



1 size. White basin included - Choice of 8 oiled finishes - Removable storage included

i Basin	Ref 57005
DRAWERS	I
Width	37 3/8"



1 size. White basin included - Choice of 8 oiled finishes - Removable storage included

1 BASIN	Ref 56005
DRAWERS	I
Width	37 3/8"

116

3 sizes.	To be	completed	with:
- Option	al oile	d finishes	

i Basin	<b>Ref</b> 9000	Ref 9005	<b>Ref</b> 9010
Width	35 7/16"	47 1/4"	63"
DRAWER UNIT	Ref 9500	_	
Width	35 7/16"		

Option of ceramic basin or countertop in wood or stone Choice of 5 oiled finished

	1000	1001	1005	1006	1010	1011
	I	I	I	I	2	2
	31 1/2"	31 1/2"	39 3/8"	39 3/8"	47 1/4"	47 1/4"
RS	2	2	2	2	4	4

MN	REF 1050	
	15 3/4"	

4 sizes (with or without door). To be completed with: - 1 countertop (Teak or stone), option of drilled holes - Optional oiled finishes

N	Ref 2000	<b>Ref 2001</b>	Ref 2005	Ref 2006
5	I	-	I	-
I	25 9/16"	25 9/16"	39 3/4"	39 3/4"
NS	Ref 2010	Ref 2011	Ref 2012	Ref 2013
5	2	-	2	-
I	52 3/8"	52 3/8"	64 15/16"	64 15/16"

## CUBE



5 sizes. To be completed with:

- Doors (choice of 7 designs)

- Optional stone countertop with drilled holes

- Optional oiled finishes

i Basin	<b>Ref 5000</b>	Ref 5005	Ref 5010
Doors	I	2	1 OU 2
Width	21 1/4"	25 3/16"	33 1/16"
2 BASINS	Ref 5015	Ref 5020	
Doors	2	2	_
Width	40 15/16"	52 5/8"	_


PURE

4 size - 1 C - Opt I BA DRA WID 2 BA DRA WID

URBAN



## NATURE



3 sizes. To be completed with:

- Optional removable storage
- Optional stone countertop with drilled holes

- Optional oiled finishes

1 BASIN	<b>Ref 6000</b>	Ref 6005	Ref 6010
DRAWERS	I	I	2
Width	19 11/16"	35 7/16"	47 1/4"

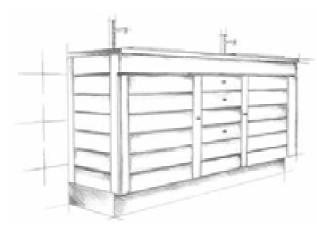
Ref Ref 6100 Drawers 1

Width 1911/16"

Countertop available, (width maxi 78 ¾» - D 20 11/16» - H1 9/16»)

In recycled teak: choice of 3 sizes
Wall brackets in stainless steel or white painted sold separately

## NOMAD



- Opt REF Doc WID REF DRA WID Tow

4 sizes. To be completed with:

- 1 Countertop (teak or stone), option of drilled holes - Optional oiled finishes

ASIN	<b>Ref 3000</b>	Ref 3005
AWERS	I	I
DTH	25 9/16"	39 3/4"
ASINS	Ref 3010NR	Ref 3015NR
AWERS	2	2
DTH	52 3/8"	64 15/16"

7 choice of 7 modular units. To be completed with: - 1 Countertop (teak or stone), option of drilled holes - Optional oiled finishes

F	Ref 4000	Ref 40	05	Ref 4010	
OORS	I	I		2	
DTH	17 3/4"	23 5/8"		35 7/16"	
					-
F	Ref 4015	Ref 40	20		
RAWERS	I	3			
DTH	11 13/16"	15 3/4"			
WEL RAIL	Ref 4025		LAUN	NDRY BASKET	Ref 4030
DTH	7 7/8"		WID	ГН	17 3/4"







www.Herbeau.com



DISTRIBUTION US: HERBEAU AMERICA - 3600 WESTVIEW DRIVE NAPLES, FL 34104