



Above: 4603.20 "Luberon" Fireclay Farmhouse Sink in White (20) and 5701.63 Wooden Stand in Antique Stain (63). Shown with 4107.63.58 "De Dion" Wall Mounted Single Lever Mixer in Polished Cooper & Brass (58). Below: 4614.20 "Art Nouveau" Fireclay Farmhouse Sink. Shown in White (20) with 4106.63.56 "Estelle" Wall Mounted Single Lever Mixer in Polished Nickel (56).

Above: 4609.20 and 4610.20 Fireclay Drop-In / Undermount Sinks. Shown in White (20) with 4110.63.59 "Flamande" Single Lever Mixer with Handspray in Weathered Copper and Brass (59). Below: 4613.20 "Luberon" Fireclay Double Farmhouse Sink. Shown in White (20) with 3027.20.48 "Royale" Two-Hole Kitchen Mixer with Handspray in Polished Chrome (48).



Above: 4603.37 "Luberon" Fireclay Farmhouse Sink in Red Vesuve (37) with 4121.20.57 "Royale" Single Lever Mixer with Handspray in Brushed Nickel (57). Below: 4406.59 "Vienne" Copper Farmhouse Sink with 4102.63.59 "De Dion" Single Lever Mixer with Handspray in Weathered Copper and Brass (59).

Above: 4603.39 "Luberon" Fireclay Farmhouse Sink in Steel (39). Shown with 4131.20.57 "Monarque" Single Lever Mixer with Handspray in Brushed Nickel (57). *Below:* 2 x 4307.66 "Saone" Round Bowls in Hammered Satin Nickel (66). Shown with 4101.63.60 "De Dion" Single Lever Mixer in Satin Nickel (60).



3023.70 "Royale" Wall Mounted Two-Hole Kitchen Mixer. Wall mounted faucets add instant character to a room. Not only is the Royale pleasing to the eye, it is a pleasure to use. Shown in Weathered Brass (70).

4102.63.59 "De Dion" Single Lever Mixer with Handspray. Designed by Jean Herbeau, the iconic gearshift handle and rustic design of the De Dion were inspired by memories of grandfather Desire's prized 1904 De Dion-Bouton automobile. Shown in Weathered Copper & Brass (59).

3027.20.60 "Royale" Two-Hole Mixer with Handspray. Combining the best of old and new, the Royale features a unique two-hole arched bridge connection. Adjustable 6"-8"

4104.63.56 "Estelle" Single Lever Mixer with Handspray. Based on an original 19th Century design, the Estelle faucet combines 21st Century convenience with retro good looks. Shown in Polished Nickel (56).



3029.56 "Royale" Potfiller Faucet. This handsome faucet blends functionality with authentic French styling, making le potfiller Royale the perfect kitchen accessory. The spout extends 21" from the wall and folds flat when not in use. Shown in Polished Nickel (56).

4120.20.70 "Royale" Single Lever Mixer. Inspired by the fixtures used in French cafés and bistros, the Royale is traditional, yet informal. Shown in Weathered Brass (70).






4202.20.60 "Ostende" Single-Hole Mixer. The Ostende faucet captures the spirit of the sea with a jaunty seahorse motif and a nod to the charming Flemish port city of Ostende. Shown in Satin Nickel (60) with the 4623.20.1 "Petite Luberon" Fireclay Farmhouse in White (20). Perfect for a butler's pantry, wet bar or barista station, the Petite Luberon fireclay sink features a 3 1/2" rear deck that can accommodate up to three fixtures. Shown undermounted, the Petite Luberon can also be installed into a standard drop-in cutout.

4110.63.59
"Flamande" Single
Lever Mixer with
Handspray in
Weathered Copper
& Brass (59).
Handcrafted out of
the highest quality
materials, the
Flamande is a stylish
and practical choice
for a farmhouse sink.

4205.63.56 "Valence" Single-Hole Mixer in Polished Nickel (56). The Valence faucet adds a touch of rustic authenticity to a period kitchen.

" 4207.63.59 "Valence"
Single-Hole Mixer
with Handspray. Add
a touch of French
Country charm to a
kitchen or prep area
with this appealing
faucet. Shown in
Weathered Copper
and Brass (59).



4203.20.59 "Namur" Single-Hole Mixer. A flowing design and curved 6" spout makes the Namur an inspired choice for a bar, prep area or bathroom. Shown in Weathered Copper and Brass (59) with 4301.59 "Seine" Oval Bowl in Weathered Copper (59).



O320.20 and O322.48 "Empire" Washbasin and Metal Washstand in Polished Chrome (48). The art of an ideal-the Empire takes its design cues from 18th Century Neoclassical architecture. Shown with 3003.48 "Royale" Two-Hole Bridge Faucet with optional 3080.48 Pop-Up Waste in Polished Chrome (48).

Above: 0303.20 and 0304.20 "Charleston" Washbasin and Pedestal. Below: 0340.20 and 0344.57 "Les Favorites" Washbasin and Washstand.

Above: 3402.70 "Royale" Exp. Therm. Shower Set in Weath. Brass (70). Below: 3701.56 "Monarque" Exp. Therm. Tub & Shower Set in Pol. Nickel (56).



0340.56 and 0342.20 "Monarque" Washbasin and Metal Washstand. The "Monarque" Collection showcases the meticulous craftsmanship and striking design characteristic of French Art Deco. Shown with 1248.56 "Monarque" Mirror and 2 x 1249.56 "Monarque" Wall Lights in Polished Nickel (56).

Above: 3630.56 "Monarque" Exp. Tub & Shower Mixer in Pol. Nickel (56). Below: 2232.53 "Pompadour" Widespread Lavatory Set in Old Silver (53).

Above: 3030.48 "Royale" Exposed Tub & Shower Mixer in Pol. Chrome (48). Below: 2236.52 "Pompadour" Tub Filler with Hand Shower in Old Gold (52).



3002.70 "Royale" Widespread Lavatory Set. Based on an original turn-of-the century design by Desire Herbeau, the award-winning Royale faucet is often imitated but never duplicated. Shown in Weathered Brass (70).


3602.57 "Monarque" Widespread Lavatory Set. Sleek but with a hint of softness, the hexagon-shaped cross handles and spout of the Monarque reflects the style of 1920's Paris. Shown in Brushed Nickel (57).

3003.60 "Royale" Two-Hole Basin Set. Authentic down to the signature red and blue taps, the Royale bridge faucet captures the *joie de vive* of the Belle Epoque era. Shown in Satin Nickel (60) with optional 3080.60 Pop-Up Waste.

3603.70 "Monarque" Two-Hole Basin Set. This unique hexagon-shaped bridge faucet is the latest addition to the Monarque Bathroom Couture Collection. Shown in Weathered Brass (70) with optional 3680.70 Pop-Up Waste.

3601.57 "Monarque" Single-Hole Basin Mixer. The soft curves and hexagon detailing on this basin mixer brings haute style to the bath. Features a swiveling spout and white ceramic inserts. Shown in Brushed Nickel (57).

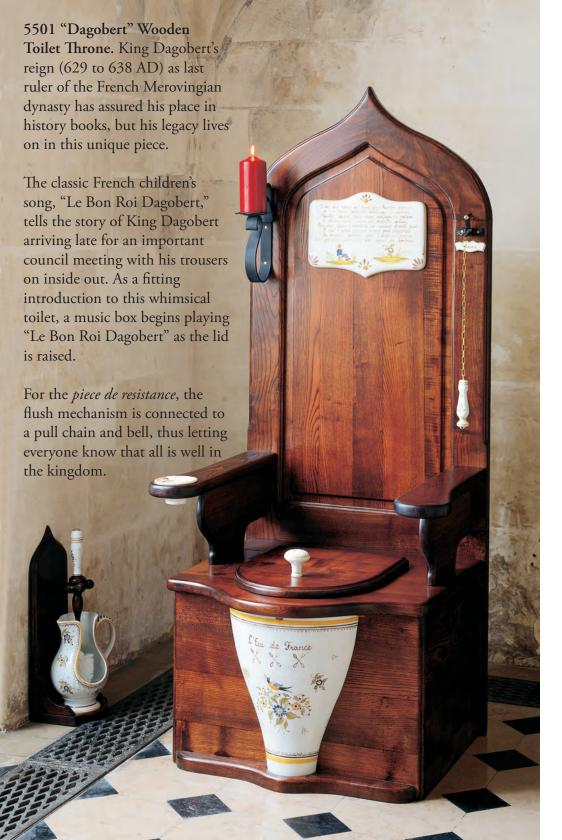
3607.57 "Monarque" Wall Mounted Three-Hole Set. Art Deco style in a sophisticated wall mounted bath set. Featuring a 6 3/4" swiveling spout and 11 3/4" spread. Shown in Brushed Nickel (57).





5830.63 "Bonne Maman" Bathroom Cabinet in Antique Stain (63). Shown with 5831.20 "Bonne Maman" Fireclay Countertop and 0409.20 Vitreous China Vessel Bowl in White (20) with 3008.49 "Royale" Wall Mounted Three-Hole Set in Solibrass (49) and 1420.20 "Bonne Maman" Pitcher in White (20).

Above: 0106.20 "Carline" Corner Sink with 2121.56 "Sphere" Cover and 3050.56 "Royale Verseuse" Single-Hole Mixer in Polished Nickel (56). Below: 0201.02 "Niche" Fountain in Moustier Bleu (02), 1102.02 Soap Dish, 1112.02.53 Towel Ring and 2113.53 "Retro" Tap in Old Silver (53).



Patterns & Finishes



Note: At Herbeau, sinks and bowls are handcrafted. Handpainted patterns may vary slightly in accordance with the painter's own aesthetic.





Toll Free: (800) 547 1608 Phone: (239) 417 5368, Fax: (800) 547 0084 www.Herbeau.com